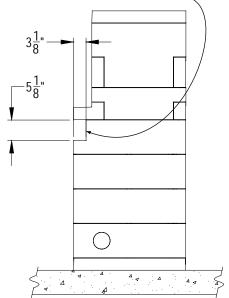
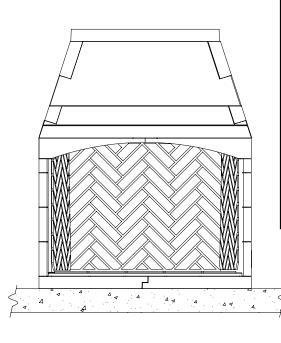
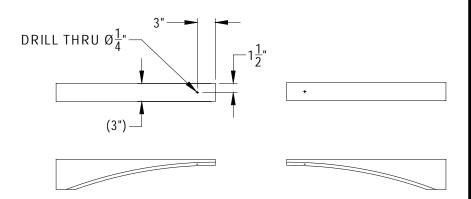


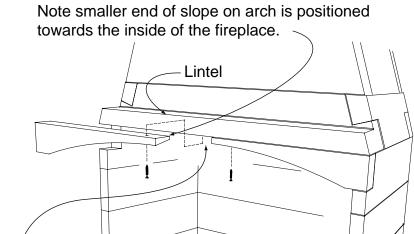
Notch out the top front of both Side Walls using a masonry blade. Cut to dimensions shown.







Arch is made for 49" unit. If used in smaller models, cut down to size needed.



Mortar arches in place and drill Ø1/8" pilot holes into lintel. Secure arches with 1/4" Tapcon screws.

TITLE:	BURNTECH ARCH INSTALLATION		
DWG. NUMBER	RELEASE DATE	REV. DATE	APPROVED
SXXX	01/09/2011	N/A	