Chimney Fan **RS 009-016**

Use

The RS Chimney Fan is an exhaust fan used to maintain proper draft in a chimney or stack system.

Typical uses include venting of fireplaces, BBQ's, pizza ovens and stoves.

Description

The RS Fan should be installed at the termination point of the chimney or stack section. It is typically mounted in the vertical position but may be side-wall vented as well.

The fan assures a negative pressure is maintained in the entire chimney or stack system. The fan discharges horizontally (vertically, if side-wall vented) at a high velocity.

The fan housing is hinged and the top can be opened for easy service and access to stack.

Material

Housing is 3/16" thick cast aluminum. Finished with one coat of grey hammerpaint for added corrosion resistance.

Axial vanes are stainless steel, dynamically and statically balanced to assure low noise level and vibration-free operation.

Motor

Split capacitor, totally enclosed. Class H insulated, IP54 Protection Class. Sealed ball bearings. Variable Speed. Thermal overload protection.

Standard Equipment

2"x4" or 4"x4" Junction Box with Cover and Conduit Fiber Mat and Mounting Brackets Bird Screen 5 Amp Fan Speed Control



Optional Equipment

ADC 100 Fan Control EFC 211 Fan Control EW 40 Wireless Control Proven Draft Switch

Listings

ETL Listed to:

UL378, Standard for Draft Equipment (for gas installations only)

CSA-CAN3-B255-M81, Standard for Mechanical Flue Gas Exhausters (for gas installations only)

Approvals

CE Compliant The Commonwealth of Massachusetts City of Los Angeles, CA (RR 8474)

Warranty

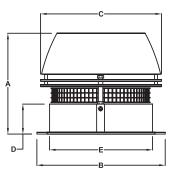
2-year factory warranty on entire fan.10-year warranty against corrosion perforation.

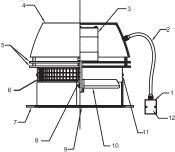
Manufactured at ISO9001 certified plant.



Specifications

Model			RS 009	RS 012	RS 014	RS 016	
Discharge		Horizontal					
Fan Type			Axial Vane				
Motor Type		Totally enclosed, Variable speed, Class H					
Voltage	V AC	1x120					
RPM	Л 1600						
CFM		0.0 Ps	450	950	1400	1950	
Amperage		Amps	0.5	1.2	1.4	3.9	
Motor Output		HP	1/30	1/10	1/7	1/3	
		kW	0.025	0.08	0.1	0.25	
Weight		lbs	29	37	47	61	
		kg	13	17	21	28	
Dimensions	А	in	10.2	11.5	13.1	16.0	
		mm	259	292	334	407	
	ВxВ	in	11.7	14.3	16.6	18.8	
		mm	296	364	422	478	
	С	in	10.8	13.5	15.5	17.4	
		mm	275	344	395	441	
	D	in	3.0	3.3	3.9	3.9	
		mm	75	85	100	100	
	E	in	9.4	11.6	13.5	15.4	
		mm	238	294	342	391	
Temperature		Interm.	575°F/300°C				
Rating		Cont.	482°F/250°C				





Junction Box

Conduit/cord

Motor Housing

Cooling Plates

Bird Screen

Base Plate

Locking Nut

Axial Vane

Capacitor

(inside junction box)

Hinges

Motor

Inlet

1 2

3

4

5

6 7

8

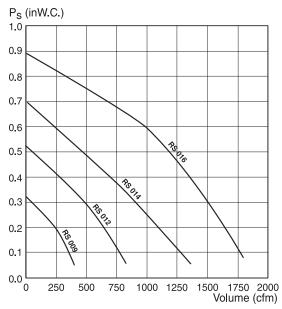
9

10

11

12

Capacity



Sound Data

Model	Lw dB (measured in accordance with ISO 3744)									
	125Hz	250Hz	500Hz	1000Hz	2000Hz	4000Hz	8000Hz	dB(A)		
RS 009	54	50	47	43	38	31	25	21		
RS 012	64	60	55	52	48	42	34	30		
RS 014	75	69	65	62	57	51	44	41		
RS 016	81	76	72	69	64	58	52	47		

ENERVEX Inc. 1685 Bluegrass Lakes Pkwy. Alpharetta, GA 30004 P: 770.587.3238 F: 770.587.4731 T: 800.255.2923 info@enervex.com www.chimneyfans.com

